

SUPER LEDF7

LED Fresnel Spotlight 160W - CRI>96 White light, either Tungsten or Daylight balanced

OVERVIEW

The Super LED F7 is a high efficiency Fresnel lens spotlight using the innovative High Power 160W COB (Chip on Board) LED ARRAY, in combination with the DE SISTI Internationally Patented optical system for LED FRESNEL and with an enhanced CRI (Color Rendering Index) higher than 96 for appropriate chromacity performances.

The Lighting Fixture is DMX Controlled from 0 to 100% with a super smooth Dimming and a negligible variation of Colour Temperature while controlling the Light intensity.

The F7 is available with either Tungsten (3.200°K) or Daylight (5.600°K) Balanced CCT (Correlated Color Temperature), in both cases with a CRI higher than 96 and both in Manual or Pole operated versions.

The lighting Performances of the Tungsten Balanced CCT from medium to full flood are similar to those of a 1500W tungsten Fresnels, while the Daylight Balanced CCT is greater than a 575W HMI. The fixture combines the classical SPOT/FLOOD beam control on an equivalent FOCUS RANGE to a conventional lamp fresnel, with an excellent barn door cutting.

It utilizes Standard accessories from the DE SISTI range of equivalent Fresnel Lens size, such as Barndoor, Color Frame, Cones, Scrims.

MODEL	DESCRIPTION
F7T.MO	Super LED F7 T - Tungsten CCT, Manual Operated
F7T.P0	Super LED F7 T - Tungsten CCT, Pole Operated
F7D.MO	Super LED F7 D - Daylight CCT, Manual Operated
F7D.P0	Super LED F7 D - Daylight CCT, Pole Operated



WHAT'S INSIDE

FIXTURE HEAD

175 mm. (7") diameter Fresnel lens POWERCON IN & OUT PANEL CONNECTORS. XLR 5 Pin DMX IN & OUT PANEL CONNECTORS. 120W high power CRI>96 Built In Universal Power Supply 90-250V 50/60Hz DMX controlled.

YOKES

Manual Operated Versions

Mod. LT310.110.40 M.O. stirrup with 28,57 mm (B.S. 11/8") with top end for "C" clamp

Pole Operated Versions

Mod. 311.110.40 P.O. yoke with 28,57 mm. spigot (B.S. 11/8"), with top end for "C" clamp

ACCESSORIES

Mod. 316.100 four leaf rotating barndoor Mod. 317.100 color frame

CABLES

Mod. 5403.135 3 mt. (9.8 ft) detachable Blue POWERCON power cable with bare ends.

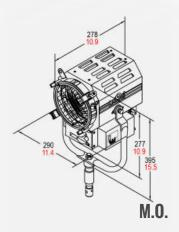
DMX cable is not included, to be ordered separately

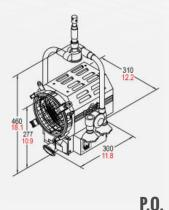


SUPER LED F 7

	FEATURES			
Power to LED	160W - DC current to the LED - flicker free			
Rated Voltage & PFC	90-250V 50-60Hz PFC 0,96			
Power consumption	178W @ 230V 178W @120V			
Power Connection	powerCON IN & OUT			
DMX Data link USITT DMX512-A	5-pin XLR for DMX in & out. Use shielded data cables. Do not overload the daisy chain. Up to a maximum of 32 devices can be used on a single DMX chain.			
DMX Channels	1 @ 8bit 2 @ 16bit			
LED ARRAY Lifetime	55.000 hours with 90% Lumen Maintenance. The LED ARRAYS are tested and certified up to LM80			
CCT	T: 3.200°K D: 5.600°K			
CRI / TLCI	T: 97 / 96 D: 96 / 97			
Protection Type	IP20			
Max. Housing Surface Temperature	70° C			
Weight of Fixture	M.O. 7,8 Kg (17.2 lb) P.O. 9,1 Kg (20.1 lb)			
Weight of Barndoor	4 leaf 0,63 Kg (1.39 lb) 8 leaf 0,85 Kg (1.87 lb)			
Weight of color frame	0,13 Kg (0.29 lb)			
Barndoor ring diameter	Seat: 192mm / 7 3/4" - Accessory: 190mm / 7 1/2"			
Scrims & color frame diameter	Seat 187mm / 7 1/3" - Accessory: 185mm / 7 1/4"			
Lens diameter	175mm / 7"			

DIMENSION





FEATURES

175 mm. (7") diameter high quality, shock resistant Borosilicate glass Fresnel lens on spring supports.

Rugged and lightweight Carbon Steel Housing with low glare blackepoxy powder coating and reinforces internal double walls.

High efficiency Self Stabilizing Active Cooling: automatic, thermal stabilization of the LED operating temperature is managed by an internal thermal sensor and CPU, variable speed fan and heat sink to maintain the LED Array's constant temperature at a maximum of 65°C. The hydro dynamic bearing fan operates silently with a very low RPM.

Special Patented Optics for LED Technology.

Helix Screw driven focus mechanism which guides Teflon bushings supported LED ENGINE along 2 rods. This ensures smooth operation during focusing in any tilting position of the fixture. The Teflon bushings also provide a wiping action, which cleans the steel guide rails during focus.

The unit is equipped with a hinged lens door and wire guard. One of the 4 accessory brackets has a spring loaded locking knob to safely secure external accessories.

Accessories have been designed for one hand installation.

Available with either positive lock manual yokes for comfort and ease of handling, or pole operated yokes which can be used via the lighting pole for Panning and Tilting the lights as well as manually, since the mechanical activators are equipped with clutches.



SUPER LED F7

TLCI

TUNGSTEN CCT

De Sisti SUPER LED F6 - 120W - Tungsten : CCT = P3025 (+0.2) TLCI-2012: 96 (P3025)



Television Lighting Consistency Index-2012



DAYLIGHT CCT

De Sisti SUPER LED F6 - 120W - Daylight : CCT = D5750 (+1.1) TLCI-2012: 97 (D5750)



Television Lighting Consistency Index-2012

Sector	Lignmess	Chroma	Hue
R	0	0	0
		0	
			0
G		0	0
	0		0
	+	0	11.5
C/B	+	0	
В		1.5	
B/M	0	0	
M	0	0	
M/R	+	0	+
\bigwedge			7
1			/
	R R/Y Y Y/G G G/C C C/B B	R 0 RYY 0 Y 0 Y/IG 0 G 0 G/IC 0 C + C/IB + B 0 B/IM 0 M 0	R/Y 0 0 - 1 1 1 1 1 1 1 1 1 1 1 1 1 1 1 1 1

PHOTOMETRICS

// SUPER LED F7

Central Light intensity (Candle Power)

Illumination center values at Distances

	TUNGSTEN BALANCED C.C.		erature) - 160W (CRI 97) -	
FLOOD	18.900 cd	2.100 lux 195 FC	756 lux 70 FC	189 lux <i>18 FC</i>
SPOT	82.800 cd	9.200 lux 855 FC	3.312 lux 308 FC	828 lux <i>77 FC</i>
5.600°K DAY	LIGHT BALANCED C.C.T. (Co	orrelated Color Temperatu	re) 160W (CRI 96) - TLCI: 9	97
FLOOD	21.060 cd	2.340 lux <i>217 FC</i>	842 lux 78 FC	211 lux 20 FC
SPOT	88.470 cd	9.830 lux <i>913 FC</i>	3.539 lux <i>329 FC</i>	885 lux 82 FC
		3 mt <i>9.8 ft</i>	5 mt <i>16.4 ft</i>	10 mt 32.8 ft
	FLOOD SPOT			
	FLOOD			
	ter with Beam Angle enter value)	3 mt <i>9.8 ft</i>	5 mt <i>16.4 ft</i> Beam Sizes	10 mt <i>32.8 ft</i>
FLOOD	52°	2,93 mt <i>9.6 ft</i>	4,88 mt <i>16.0 ft</i>	9,75 mt <i>32.0 ft</i>
SPOT	13°	0,68 mt <i>2.2 ft</i>	1,14 mt <i>3.7 ft</i>	2,28 mt <i>7.5 ft</i>
	eter with Field Angle enter value)	956		
FLOOD	65°	3,82 mt <i>12.5 ft</i>	6,37 mt 20.9 ft	12,74 mt 41.8 ft
SPOT	23°	1,22 mt 4.0 ft	2,03 mt <i>6.7 ft</i>	4,07 mt <i>13.3 ft</i>


LUX AT ANY DISTANCE = Candle Power: [Distance(in m.)]²

EC. AT ANY DISTANCE = Candle Power: [Distance(in ft)]²



SUPER LED F7











OPTIONALS & ACCESSORIES

F7X.XO.DIN	adder code to order DIN Spigot			
305.310	Stainless Steel wire guard			
316.100	Four leaf rotating barndoor			
316.200	Eight way rotating barndoor			
317.100	Color Frame			
318.100	Cone with two discs (with front aperture diameter: 70 mm. 50 mm. 30 mm.)			
319.100	Set of scrims - Stainless steel			
319.101	Full single scrim - Stainless steel			
319.102	Full double scrim - Stainless steel			
319.103	1/2 single scrim - Stainless steel			
319.104	1/2 double scrim - Stainless steel			
91.210	Aluminum black painted "C" clamp to hang fixtures overhead and for mounting on pipe with diameters up to 52 mm. (2"), with safety pin (no adapters)			
93.102	Extruded black "C" clamp with M 12 threaded stud			
93.103	Extruded black "C" clamp with M 10 threaded stud			
20.100	Safety cable 800 mm. long with 4 mm. diameter steel rope and safety catch.			
LT310.110.40	Steel tube Manual Operated stirrup with 28,57 mm. spigot (B.S. 11/8"), with top end f attachment to "C"clamp.			
LT310.300.40	Steel tube Manual Operated stirrup with 28,00 mm. spigot (D.I.N 1 1/9")			
LT310.220.40	Steel tube Manual Operated stirrup with M 12 Threaded hole			
311.110.40	Pole operated stirrup with 28,57 mm. spigot (B.S. 11/8"), with top end for attachment to "C" clamp.			
311.300.40	Pole operated stirrup with 28,00 mm. spigot (D.I.N 1 1/9")			

